

# COURT BOOKING USER GUIDE

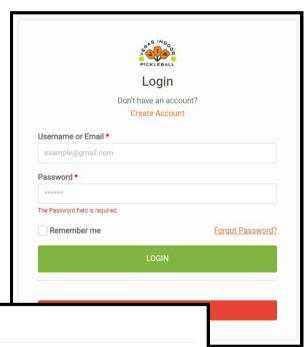
#### FOR DESKTOP USERS

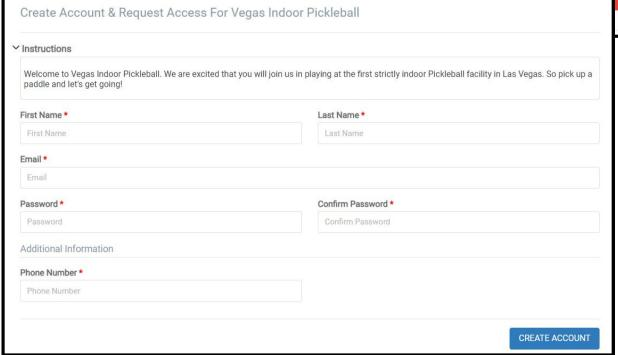
To facilitate court bookings, Vegas Indoor Pickleball utilizes the Court Reserve platform. To access our booking system, it is mandatory for all individuals to create an account on Court Reserve.

#### CREATING AN ACCOUNT

Access account or log in here.

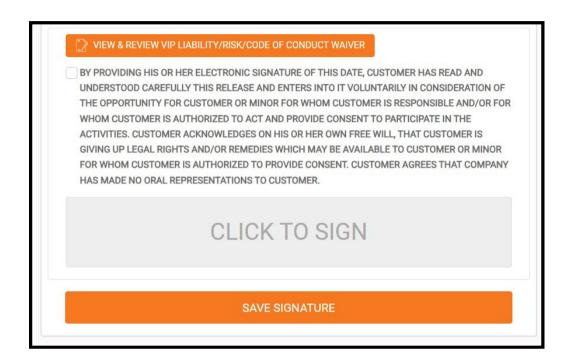
If creating a new account, click *Create*Account and fill out required fields to join.






#### WAIVERS

Prior to reserving a court, all participants must review and digitally sign our waiver. The system will guide you through the waiver-signing process during your initial login, and your signed waiver will be stored for all subsequent bookings.



#### RESERVING A COURT

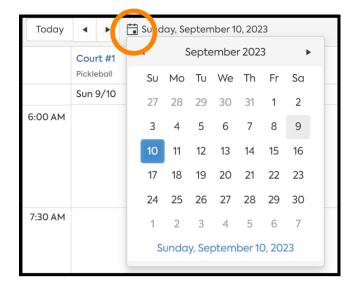
On the Book A Court page you will be able to view the schedules for our three courts.



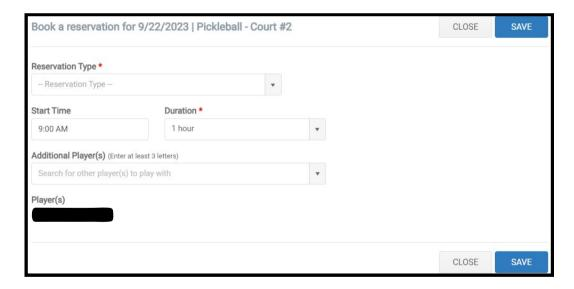
To explore alternative booking dates, click on the calendar icon and choose your preferred date from the options available.

Open Players can reserve courts up to 10 days in advance through our court scheduler. VIP Card holders can reserve courts up to 14 days in advance through our court scheduler.

To book a reservation, click on your desired date and time.



Payment is due upon booking, granting you a 15-minute window to complete the transaction. Should payment not be completed within this timeframe, your reservation will be forfeited, and the time slot will become available once again.



### Adding Additional Players

Adding additional players is optional. If you add players and they dont not have a VIP account currently set up, they will be required to set up an account and sign the liability waiver when checking in.

## Maximum People per Court

Please note there will only be 6 people allowed per court, per session in the pickleball arena. There will be no exceptions to this rule.